Vision Investments Limited [SPX: VIL]



COMPANY DESCRIPTION

A dynamic and progressive business enterprise with a proven history of growth, sustained earnings and a long history of trading in Fiji. The diversified business operations include Retail, Automotive, Industrial, Renewables, Manufacturing and

The Group consists of Courts, Sports World, Cyber City, Carpets International, Vision Commercial Division, Vision Motors, Vision Energy Solutions, Mahogany Industries (Fiji), Vision Finance and a fully owned subsidiary Vision FinTech Services Pte Limited.

STATISTICAL HIGHLIGHTS (Apr 2023 - Mar 2024)

Number of Trades 43 trades

Volume Traded 28,748 shares

> Value Traded \$117,177

Market Value (31/03/2024) **FJ \$420.27 million**

SERVICES:



A household name in Fiji. The Brand that resonates with people's needs, values and aspirations. A market leader in retailing durable home goods including electrical, furniture, technology, sporting range, fitness, lifestyle, homeware, floorcovering and more.

VISION MOTORS

A leading automotive dealer offering comprehensive vehicle services, industrial solutions, lubricants, elevators, power systems, and exceptional after-sales support for diverse customer needs.

VISION FINANCE

The asset-financing portfolio offers a wide range of tailor-made financial products and services. VF offers diverse financial solutions customized to customer requirements for Vision Motors, Vision **Energy Solutions and** Third-Party HP Vendors.

MIF MAHOGANY INDUSTRIES (FIJI)

A manufacturing division of VIL which specializes in high-end furniture and joinery, using sustainable Fijian mahogany for hotels, luxury homes, and export markets.

VISION FINTECH

Is a fully owned subsidiary of VIL and licensed by the Reserve Bank of Fiji to offer currency related services. Provides Foreign Exchange and MoneyGram's Money **Transfer Services** through select Courts

VISION

The Commercial Division, offers a unique proposition to customers. Our team of professionals deliver tailored services to the hospitality sector, commercial businesses, government institutes and other industries.



Provides residential and commercial clients affordable, reliable, and sustainable energy solutions to lower their energy costs and reduce carbon footprints.

STOCK DATA



Date Listed 29th February 2016



Recent Market Price \$(F) 4.30



Issued Shares 103.77 million



Market Capitalisation \$(F) 446.21 million



Dividend Yield 2.33%



Online (VIL Website) Click here



Access VIL Page (On SPX Website)

Click here

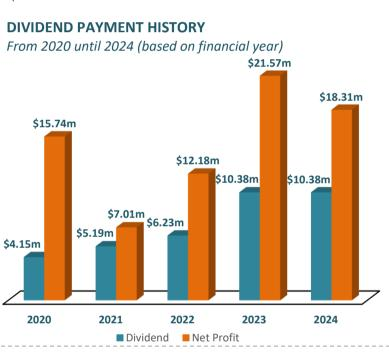


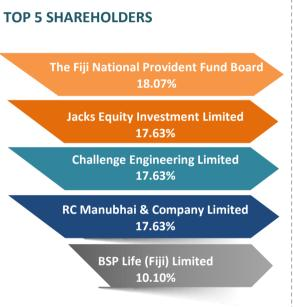


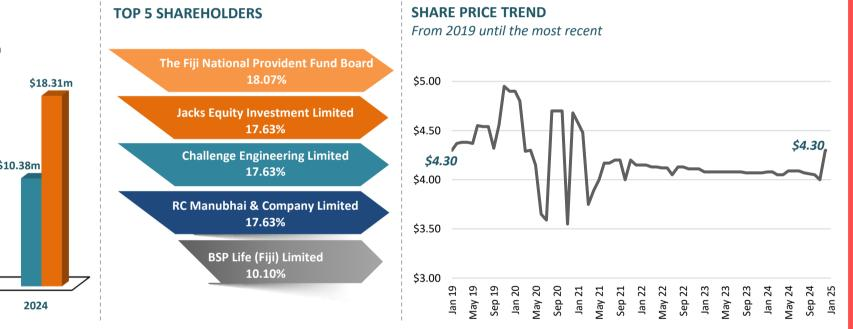
Financial Year (FY) Ending 31st March



Sectors Represented Retail, Automotive, Manufacturing & Finance

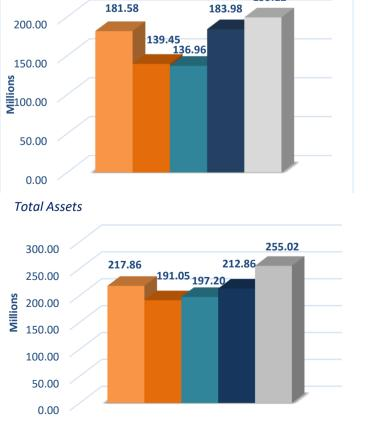




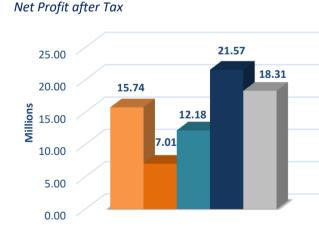


FINANCIAL FIGURES TREND (over past 5 years)

Operating Revenue



FY 2020





FINANCIAL RATIOS (2022 - 2024)

FINANCIAL RATIOS (2022 - 2024)			
Particulars	Mar-22	Mar-23	Mar-24
Return on Equity (%)	11.26	17.50	14.04
Return on Assets (%)	8.95	12.41	10.46
Net Profit Margin (%)	8.89	11.72	9.19
Net Debt to Equity (%)	20.15	18.92	33.84
Earning Per Share (cents)	11.74	20.78	17.64
Price/Earning Ratio (times)	35.19	19.63	22.96
Dividend Yield (%)	1.21	1.47	2.72
Price to Book Ratio	2.54	2.33	2.08

BUSINESS DEVELOPMENT ACTIVITIES



In February 2024, **Vision Commercial** opened its showroom in Namaka, Nadi, offering tailored solutions for businesses and industries with ethical standards. quality products, financing options, and 24/7 service, fostering trust and growth regionally.

In August 2024, Vision Finance launched its third-party hire purchase financing, partnering with R.C. Manubhai. This innovative, digital platform offers flexible plans, tailored rates, and streamlined solutions for Fijian consumers.



BUSINESS SEGMENTS





FY 2021





















