WEEKLY STOCK MARKET NEWSFLASH

Friday, 20th December 2024



KEY STATISTICS

Market Capitalisation: \$3.59 billion +0.75% **SPX Total Return Index:** 9,086.25 +0.84%

Market Cap Weighted
Price Index:
3,708.20
+0.75%

Number of securities traded 6 Securities

Number of trades 614 Trades

TRADED SECURITIES

Security	Current	Change	Change	Volume	Value
	Price (F\$)	(F\$)	(%)	Traded	Traded (F\$)
FHL Filian Holdings Limited	1.06	+0.09	+9.28%	189,331	187,676
Fijian Holdings Limited					
KFL Kontiki Finance Limited	1.05	0.00	0.00	100,509	106,538
KGF	1.45	+0.05	+3.57	2 000	2 000
Kinetic Growth Fund Limited	1.45	+0.05	₹5.57	2,000	2,900
ATH Amalgamated Telecom Holdings Limited	2.00	0.00	0.00	429	850
FTV	1.60	-0.12	-6.98	250	407
Fiji Television Limited	1.60	-0.12	-0.98	250	407
SUN Insurance Company Limited	2.00	0.00	0.00	51	102
Total				292,570	\$298,472
Click on listed entity code to access company page on the SDY website					







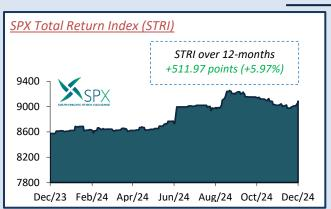
Dividend per Share: \$0.06 Dividend Return: 0.93% Record Date: 18/12/2024 Payment Date: 30/12/2024

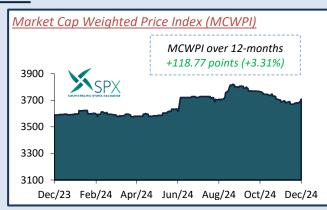
Dividend per Share: \$0.03 Dividend Return: 0.75% Record Date: 18/12/2024

Payment Date: 30/12/2024

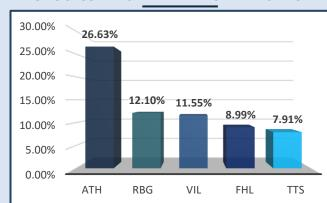
Click on listed entity code to access company page on the SPX website

MARKET INDICES





TOP 5 SECURITIES BY MARKET CAPITALISATION



Find us:

DISCLAIMER:









