Listed Entity Insight Report

Fijian Holdings Limited [SPX Code: FHL]

















COMPANY BACKGROUND

FHL was incorporated in 1984 to fulfil the objectives of the leaders of the iTaukei people of Fiji, creating an entity that meaningfully represented iTaukei in the business sector and ensured their meaningful participation in the Fijian economy. Its investments give the iTaukei significant shareholding in major companies thus helping to achieve the objective of bringing the iTaukei fully into the mainstream of Fiji's economy. FHL is a principal investment firm specializing in investing in the manufacturing, building and construction, tourism, property, financial services, media and communications and retail sectors.

SUBSIDIARY COMPANIES













ASSOCIATE COMPANIES





















PERCENTAGE HOLDING PER COMPANY

Subsidiary Companies		
FHL Fund Management Limited	100.0%	
FHL Stockbrokers Limited	100.0%	
Life Cinema Limited	75.0%	
South Sea Cruises Limited	100.0%	
Fiji Television Limited	59.4%	

Pacific Cement Limited	50.3%
Basic Industries Limited	51.1%
RB Patel Group Limited	53.7%
Serendib Investment Limited	75.0%
Merchant Finance Limited	80.0%
FHL Properties Limited	100.0%

20.3%
30.0%
30.0%
21.0%
25.0%

KEY INVESTOR INFORMATION



Date Listed 20th January 1997



Recent Market Price \$(F) 0.97



Dividend Yield 1.28%



Market Capitalisation \$(F) 295.51 million



Issued Shares 304.65 million



Sector Represented Investment



Financial Year (FY) Ending 30th June 2020



www.fijianholdings.com.fj



Facebook Click here



Access Company Page (more details) Click here

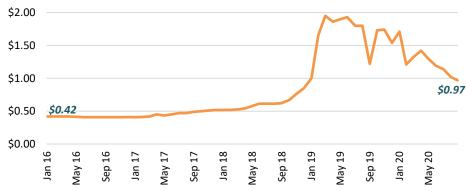




- Mr Yogesh Karan (Acting Chairman)
- Mr Sakiusa Raivoce (Independent Director)
- Mr Tony Whitton (Director)
- Mrs Litiana Loabuka (Independent Director)
- Mrs Kalpana Lal (Independent Director)
- Mrs Mereia Volavola (Director)
- Mr Savendra Dayal (Director)
- Mrs Eseta Nadakuitavuki (Director)

SHARE PRICE PERFORMANCE

From January 2016 until the most recent

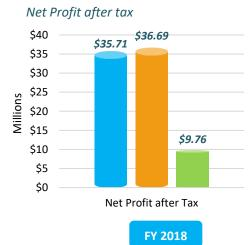


^{*} FHL shares underwent a share split at a ratio of 1:10 which resulted in share price being adjusted

FINANCIAL FIGURES TREND (over past 3 years)



DISCLAIMER

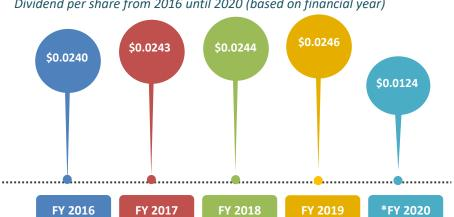


TOP 5 SHAREHOLDERS



DIVIDEND PAYMENT HISTORY

Dividend per share from 2016 until 2020 (based on financial year)



^{*} FHL shares underwent a share split at a ratio of 1:10 which resulted in dividend per share being adjusted accordingly. FY 2020 dividend per share only consists of 1st Interim Dividend.

